#### Refrigeration Systems: Leak Detection and Reduction



we make life better\*



Kersey Manliclic, GreenChill Program Manager, Environmental Protection Agency

Helen Walter-Terrinoni, VP of Regulatory Affairs, AHRI

Ali White, Energy Consultant, Engineering, Veic

#### **OEM Panel:**

Agustin Cardona Chin, Product Manager, Emerson Commercial & Residential Solutions Wayne George, Sales Technical Support Specialist, MSA Bacharach Clay Rohrer, Director, Connected Solutions, Hussmann Corporation



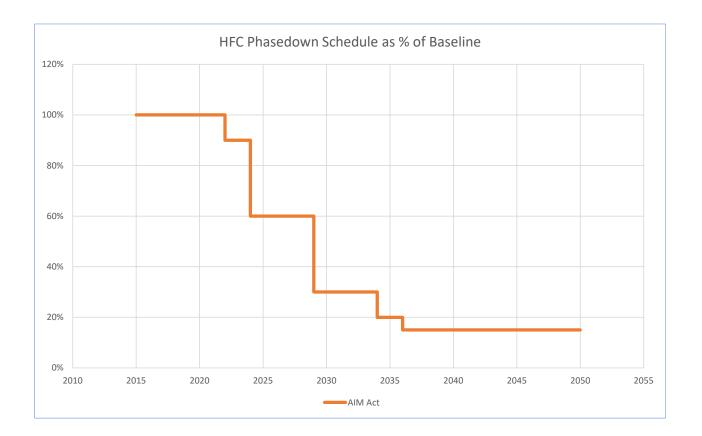


## Refrigeration Leaks

Why do we care?



we make life better\*



# The AIM Act & The Kigali Amendment

- Phase down consumption and production of HFCs
- 2011-2013 baseline:
  - · 2022: 10% reduction
  - 2024: 40% reduction
  - 2029: 70% reduction
  - · 2034: 80% reduction
  - · 2036: 85% reduction



California Air Resources Board (CARB) & EPA AIM Act

CARB compliance requires longterm planning, so does the AIM Act. How will you reduce your GWP footprint over 15 years?

- Refrigerant Management Regulations
  - Leak limits
  - End-of-life recovery for re-use
    - Reclaim
    - Recycle
- Sector-based controls
  - SNAP Rules 20 & 21
  - 150 GWP Limit in 2022
  - GWP footprint reduction
    - Charge size reduction
    - Retrofit to lower GWP
    - Low GWP for new equipment



### Sector-based Controls

Regulations limiting hydrofluorocarbon (HFC) use for a specific family of products such as remote condensing units

- Global warming potential (GWP) limits
- HFC or refrigerant blend bans
  - Significant New Alternatives Policy (SNAP) Program Rules 20 & 21
  - $_{\circ}$  AHRI Petitions



#### Allocations

- What are allocations?
- Who gets to make the rules re: how allocations are used?
- What do allocations mean for retailers and original equipment manufacturers (OEMs)?



The HFC allocation phase-down is designed to create an economic supply imbalance with demand

Reduced Supply Economics

- Scarcity
- Increased Prices



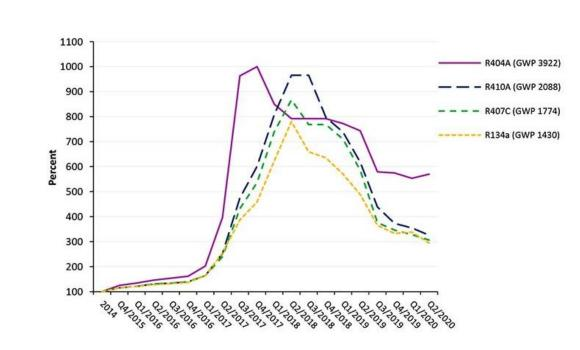
#### European Impact: Retailers and OEMs



- The Cooling Post 2020

#### **Refrigerant demand and prices**

29 SEP 2020



Average purchase prices reported by three large refrigerant distributors. Prices are indexed to the baseline year 2014

EUROPE: The effects of Covid-19 are held at least partly responsible for a fall in refrigerant demand and prices in the quarter to September.

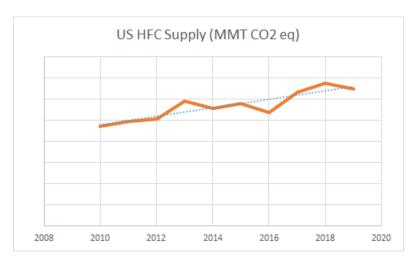
The refrigerant price trends are recorded in the latest report from German consultancy Öko-Recherche.

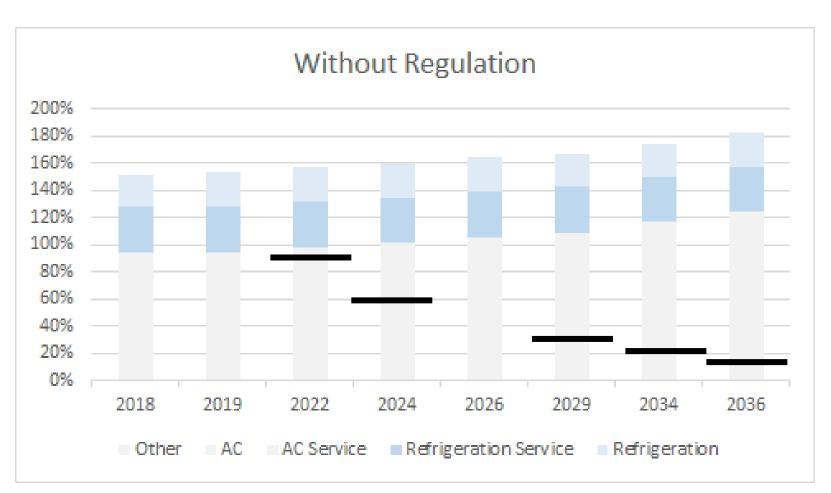


we make life better

### Without Regulations

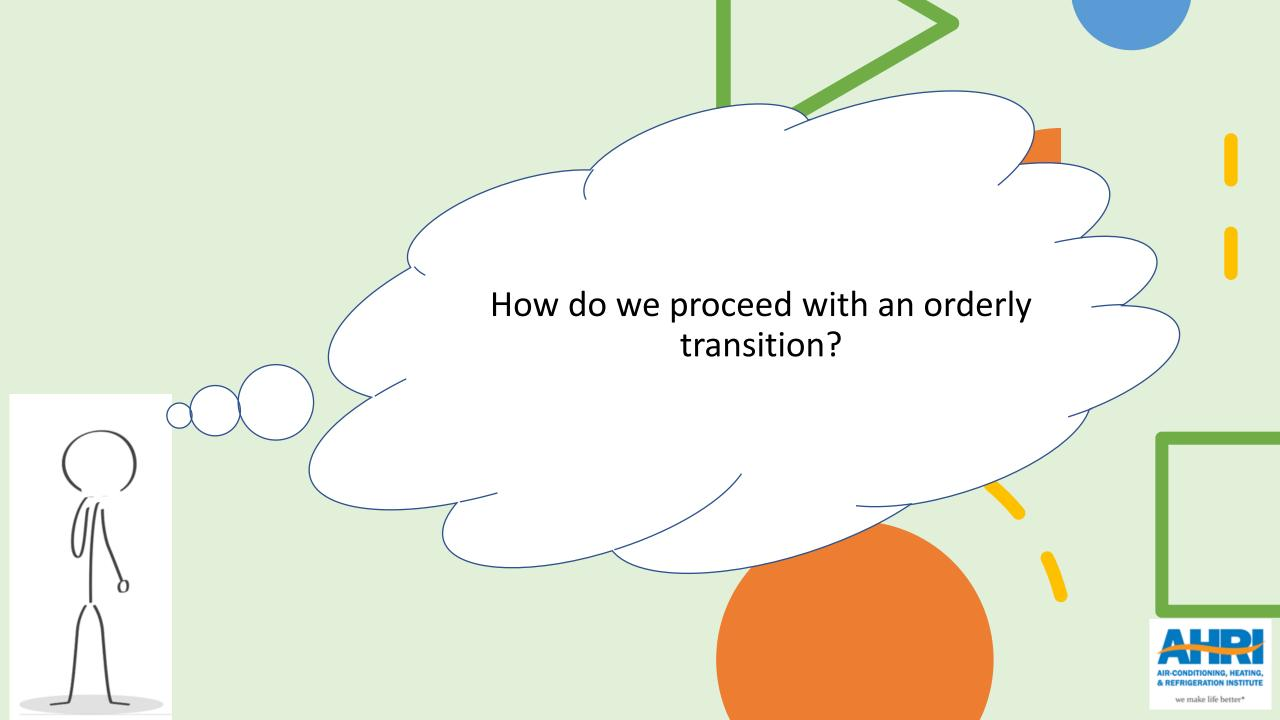
If there were no regulations, HFC demand would continue to grow.



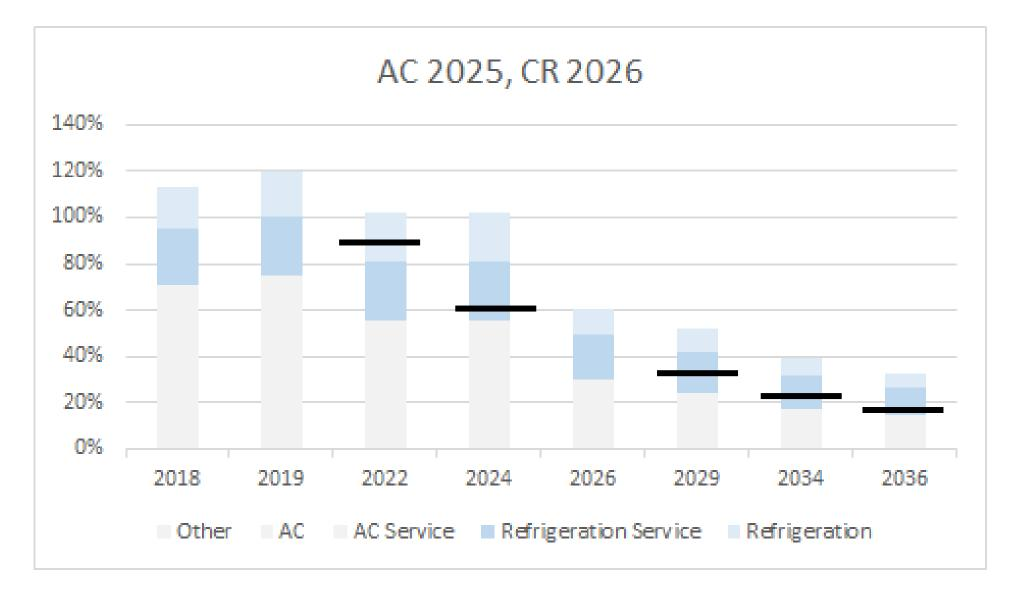


#### we make life better\*

REERIGERATION INSTITUT

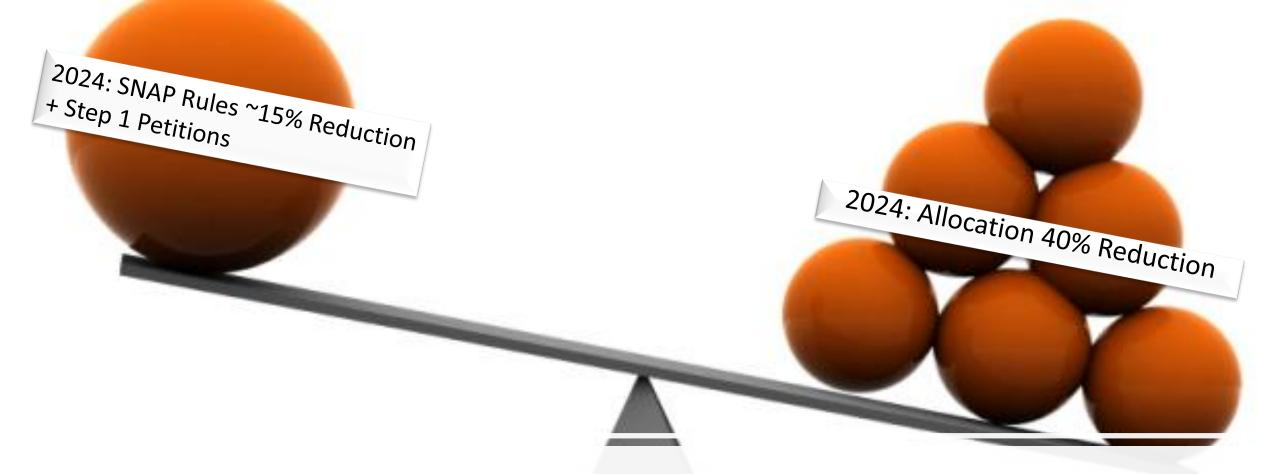


#### Air Conditioning 2025 & Refrigeration 2026 Don't Balance Supply





we make life better\*



### Balancing supply and demand

Where is the additional 25% going to come from?



we make life better'

## Reducing Demand to Balance Supply

A toolbox approach to reducing HFCs

Invest in future success now!

### Toolbox

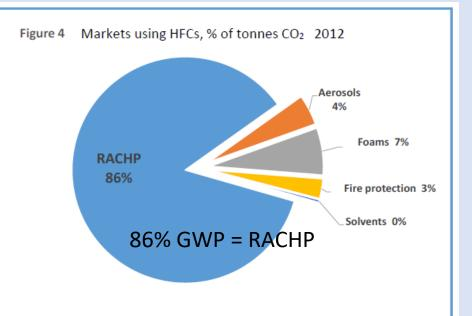
- Use low-GWP refrigerants in new equipment
- Consider smaller charge sizes
- Retrofit existing equipment, A1 -> A1
- Reduce leaks
- Use recovered/reclaimed refrigerant




### United Nations Environment Program Fact Sheet

• Most significant global issue is <u>leaky stationary</u> <u>refrigeration and air conditioning</u> equipment


Global: ~52% of global "GWP" is used to charge leaking equipment







we make life better\*



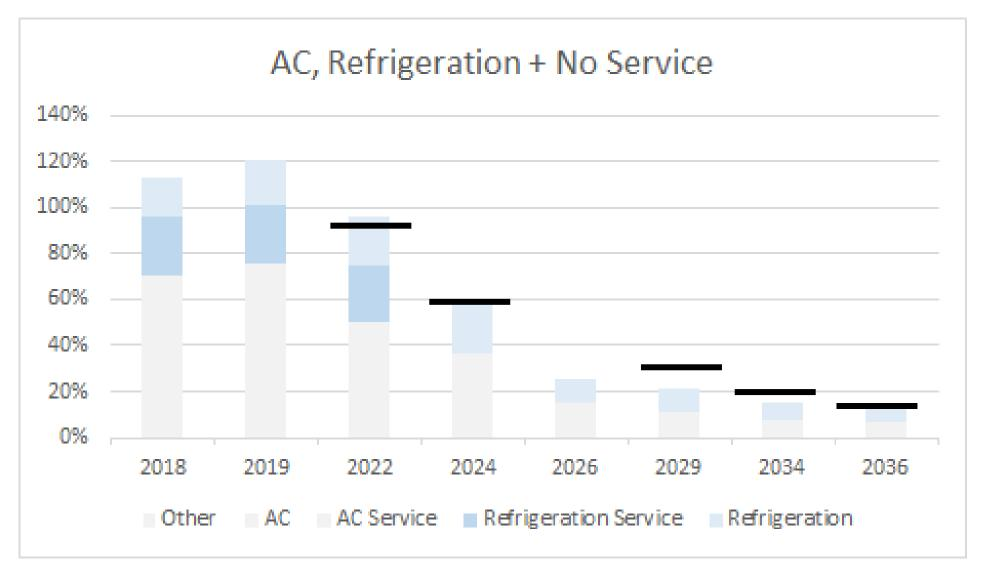
### Balancing supply and demand

Where is the additional 25% going to come from?



we make life better'

What if we could stop using new refrigerant to service equipment?





we make life better\*

Invest in future success now!

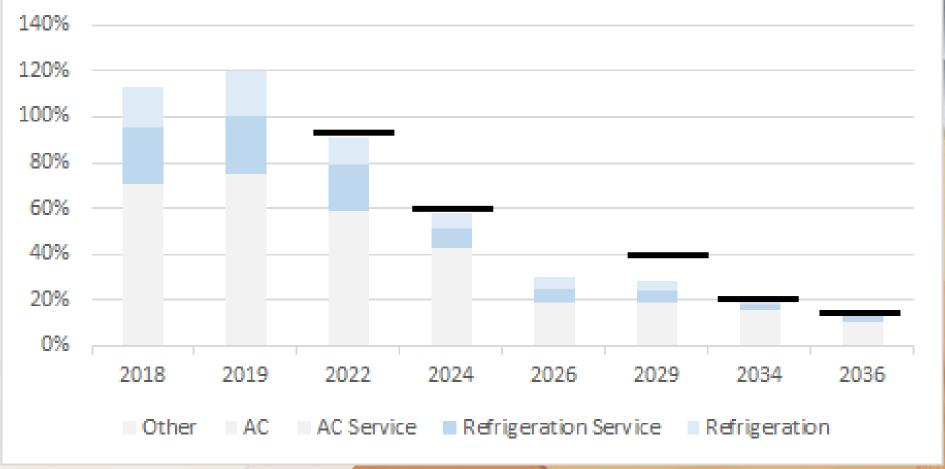
### Toolbox

- Use low-GWP in new equipment
- Consider smaller charge sizes
- Retrofit existing equipment, A1 -> A1
- Reduce leaks
- Use recovered/reclaimed refrigerant



#### Invest in future success now! All the tools in the toolbox

All the tools in the toolbox





we make life better\*




### **EPA's GreenChill Partnership Program**

AHRI Webinar April 26, 2022

#### Favorite quote...





*"We're fighting climate change while providing ice cream..."* - *GreenChill Partner* 

#### **Presentation Overview**



- GreenChill Overview
- Current Leak Rates (%), Trends, and Partner Achievements
- Strategies & Technologies to Reduce Leaks

#### **Program Overview**





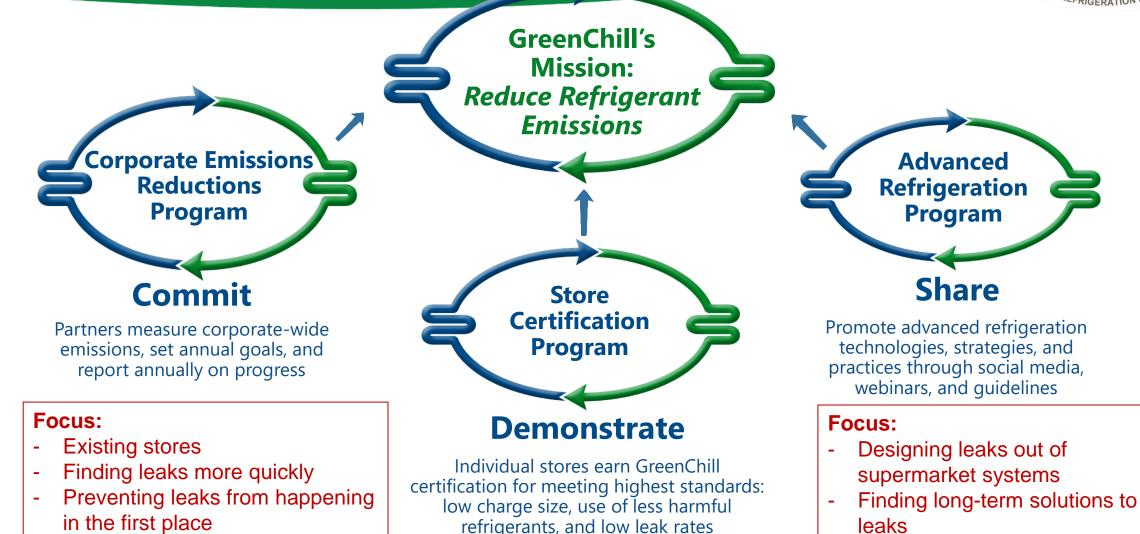
GreenChill is a voluntary partnership program that works collaboratively with the food retail industry to reduce refrigerant emissions and decrease stores' impact on the ozone layer and climate system

GreenChill works to help food retailers:

- Lower refrigerant charge sizes and eliminate leaks
- Transition to environmentally friendlier refrigerants
- Adopt green refrigeration technologies and best environmental practices

#### **GreenChill's Mission**





#### **GreenChill Partners Lead the Way**





#### **Store Certification Program**

U.S. ENVIRONMENTAL PROTECTION AGENCL GREEENCHILL TOLANCED REFRIGERATION PARTNERSHR

- Certified stores demonstrate leadership in food retail refrigerant management
- These stores:
  - Use only non-ozone depleting refrigerants
  - Have lower refrigerant charge sizes and leak rates compared to the average food retail store\*
- Any food retail store in the United States can apply; not necessary to be a GreenChill Partner




#### Platinum, Gold, and Silver certification levels



### **Current Leak Rates (%), Trends, and Partner Achievements**

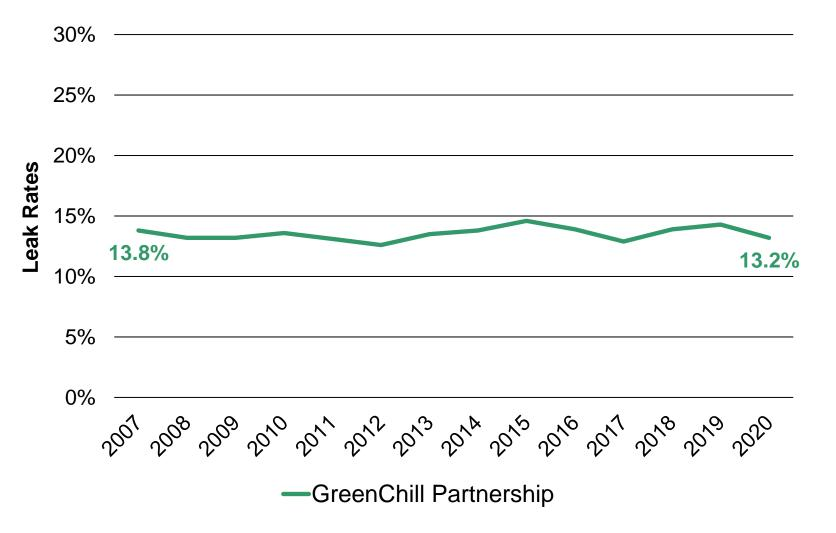
#### **Food Retail Partners**





\*Food Marketing Institute Supermarket Facts (2018).

#### Leak Rate – Historical

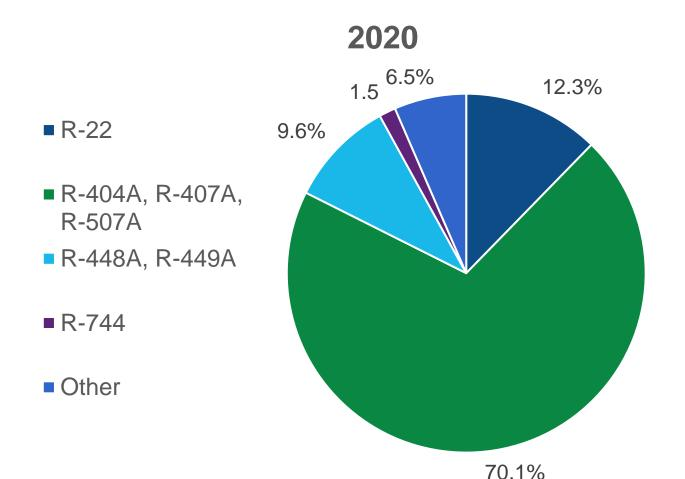




- Existing partners continue to achieve relatively lower leak rates while adding new stores
- GreenChill has added new partners with additional stores/equipment that are improving leak rates

### **Partnership Installed Refrigerants**

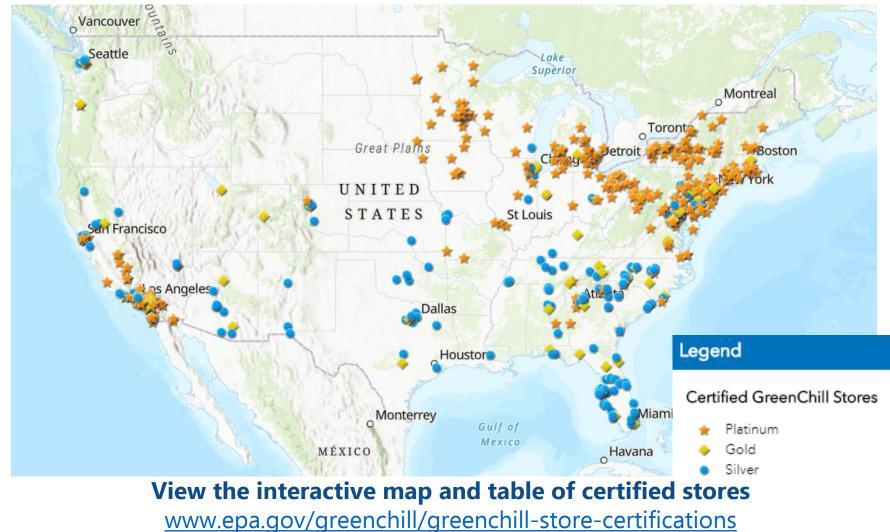




- Profile of installed refrigerants within the Partnership has evolved over time
- Opportunities exist to further transition to lower-GWP refrigerants

#### **GreenChill Certified Stores**





Note: Map data update in progress



### Strategies & Technologies to Reduce Leaks

#### **GreenChill Strategies to Reduce Leaks**

#### **Example Strategies from Recent GreenChill Recognition Recipients:**

- 1. Frequent commercial rack leak checks (e.g., quarterly). Regular, manual leak prevention checks
- 2. Immediate notification of refrigerant leak alarms through refrigeration/energy management systems
- 3. Immediate repair of any identified leak
- 4. Multi-verification of all completed leak repairs

U.S. ENVIRONMENTAL .

ADVANCED REFRIGERATION PARTNE

#### **GreenChill Strategies to Reduce Leaks (cont.)**

- 5. Use of remote leak detection systems
- 6. Use of high-quality equipment, training, and technician incentive plans
- 7. Supervisors frequently review leak rate reports with technicians
- 8. Entire store is checked if leak is > certain % threshold. Dedicate additional time to check high leak rate stores



U.S. ENVIRONMENTAL .

VANCED REFRIGERATION PARTN


Sources: 1) 2021 GreenChill Annual Recognition Ceremony (Meijer, Sprouts), 2) 2020 GreenChill Annual Recognition Ceremony (Weis). Link: <u>https://www.epa.gov/greenchill/greenchill-recognition</u>

#### **Updating Guidance Documents**



 GreenChill team working to update more prominent technical/guidance documents (e.g., leak tightness best practices)

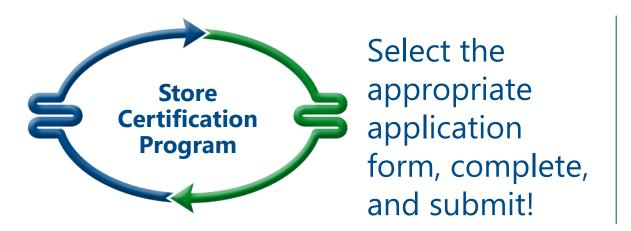
GreenChill Industry Resources: https://www.epa.gov/greenchill/ greenchill-industry-resources



# Be a Part of GreenChill...









### Sign-up for our mailing list

# Thank you!





Kersey Manliclic, Ph.D. GreenChill Program Manager (202) 566-9981 <u>manliclic.kersey@epa.gov</u> <u>greenchill@epa.gov</u>

Gerald Wozniak GreenChill Technical Advisor (202) 343-9624 wozniak.gerald@epa.gov

www.epa.gov/greenchill



# AHRI Leak Detection and Prevention Webinar: Strategies and Benefits 04.26.2022

Ali White – Engineering Consultant, Refrigerant Management Team

# Driven by purpose, committed to impact

VEIC is on a mission to generate the energy solutions the world needs.

- VEIC works with organizations across the energy landscape to create immediate and lasting change
- We serve as an objective partner for our clients as they navigate complex energy challenges
- Every challenge is different, but our commitment is the same: make an impact

# **Refrigeration Clients and Partners**

### **Utilities / States**

Distribution utilities Energy efficiency utilities Leaders across the energy industry 17 states





veic

### End Users

Grocery chains\* Food banks Food distribution companies Packaging plants Food production Large dairy cooperatives Beverage production companies, incl. breweries ESCOs

#### Contractors

### **Others**

Direct energy justice aligned customers Ag extension agencies Farmers Small rural businesses NASRC State Energy Offices Federal (DOE, EPA, etc.) International World Bank USAID

\* VEIC provides energy engineering services for a chain representing 2500+ stores in the Eastern United States. We also recently expanded our scope with this client to provide transportation consulting services.

# veic

# Agenda

- Utility approach for supporting refrigerant leak mitigation
- Efficiency Vermont case study
- End-user benefits of leak repair
- How to build support for leak mitigation measures

# Why Refrigerant Management for Utilities?

- Utilities increasingly tasked with contributing to statewide decarbonization goals
- Refrigerants are lowhanging fruit of GHGs
- Utility heat pump programs adding significant refrigerant loads to buildings

Table 1: Global warming potential values.7

GHG Category	AR4 GWP Value	Atmospheric Lifetime (years)
CO2	1	Variable
CH <sub>4</sub>	25	12
N <sub>2</sub> O	298	114
HFCs	124 - 14,800	1 - 270
PFCs	7,390 - 12,200	2,600 - 50,000
NF <sub>3</sub>	17,200	740
SF <sub>6</sub>	22,800	3,200

- Refrigerants = ~4-6% of total state emissions
- Energy + non-energy savings = ideal bridge from kWh to GHG

# **Refrigerant Management Strategy for Utilities: Efficiency Vermont** Four-pronged approach

- **1. Proactive refrigerant leak detection and repair**
- 2. Refrigerant retrofits
- 3. Natural refrigerant systems
- 4. Reduced charge size

Energy Savings calculated through OpenStudio modeling Non-energy GHG Savings: CO2e (lbs/year) =

charge (lbs) x % leak rate x GWP



# Efficiency Vermont Path to Supporting Refrigerant Management





# Pilots

- Submetering large grocery leak repair
- Custom Projects
  - Permanent leak detection, leak audits
- Market Transformation
  - Identify barriers to proactive leak repair

# Efficiency Vermont Path to Refrigerant Management, cont.

- Contractor Trainings
  - The Art of Leak Detection and Repair
- Prescriptive Programs
  - Refrigerant Leak Repair for Small and Medium Businesses
- GHG Metric
  - Enables enhanced support of leak mitigation









# **Efficiency Vermont GHG Metric: A Gamechanger for Supporting Leak Mitigation**

### **Integration of non-energy GHG metric**

- Advocated to adopt GHG metric for refrigerant management measures
- Multi-year negotiation process with PUC for 2021-2023 performance period
- Proof of concept through pilot projects, R&D, emerging tech and informal tracking

### **Progress, not perfection....**

- Measures must have energy AND refrigerant savings
- Refrigerant impact not included in cost-effectiveness screening
- Only approved measures can be used to claim nonenergy GHG savings
  - C&I Refrigeration and HVAC

#### veic

# **Efficiency Vermont GHG Metric:**

### **The Evolution of an Energy Efficiency Utility**

### New, funded electric measures associated with Refrigerant Management Initiative in 2021-2023 DRP

1. Commercial natural refrigerant systems - rack systems

2. Replacing high GWP refrigerants with alternatives

3. Leak mitigation

veic

4. Commercial natural refrigerant systems - condensing unit

5. Commercial kitchen equipment (freezers/refrigerators) with natural refrigerants

6. Residential refrigerator - natural refrigerants

Measures had active pilots or active research with defensible measure characterizations

Only utility doing this, but others can with MWh and/or GHG metrics

Non-energy GHG savings target for 2021-2023: 140,200 metric tons CO2e





# Efficiency Vermont Highlight – Leak Detection & Repair

### • 2019-2021 Impact

- 50 projects: 25 large custom, 25 through Prescriptive Leak Repair Program
- Total Impact/Year: 5,400,000 lbs CO2e/year (2450 metric tons)
- MWh equivalent: 4,900

veic

- Average annual estimated energy savings per project: 25,000 kwh or \$2,500 at \$0.10/kWh
- Average leakage rate reduction: 12%

General store in rural VT: permanent leak monitoring system prevented multiple catastrophic leaks in 2020



# **End-User Benefits of Leak Repair**

O&M cost reduction		
Energy savings		
Compliance		economic sustainable development
Marketing	• EPA GreenChill Program	
Equipment reliability		environment social
Product quality		
Environmental stewardship		

veic

# **Equipment Reliability**

Low refrigerant charges can lead to:

- Compressor short cycling
- More frequent service calls
- Equipment failures
- VEIC has metered field data correlating low charge to short cycling

Which leads to ...


veic

- Product quality concerns
- Unexpected expenses
- Decreased system/customer resiliency



# **Product Quality**

- Less refrigerant = less heat transfer capacity to meet temperature setpoints
- Even 2 degrees of temp fluctuation can have significant impact on product quality and shelf-life
- Preventing fluctuations contributes to overall resiliency



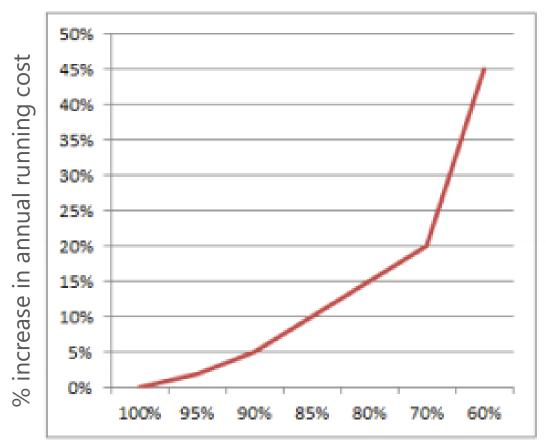
# **Energy Efficiency**

### Low refrigerant charge can result in:\*

- Increased compressor and condenser duty cycle
- Lower operating suction pressures

# VEIC has meter data on condensing units that experienced refrigerant leaks

- Monitored operating pressures, box temps, system kWh to identify leak when it occurred
- Energy savings difficult to estimate in larger systems
  - VEIC participating in utility M&V project
  - ✤ Will wrap up in summer 2022



% correct refrigerant charge

### ©Institute of Refrigeration Annual Conference 2013

#### veic

# **Anecdotes from the field**

"The installation of a permanent leak detection system prevented 3 separate catastrophic leak events, saving us and our customer a lot of cost and headache." - Refrigeration Contractor

> "The leakage rate in our store was so high that I was constantly worried about equipment failure. With a permanent leak detector we've cut our annual leakage in half."

- National Grocery Retailer Head of HVACR





# How to Build Support for Refrigerant Management Efforts

### **At the Utility Level**

- Inquire about conducting a pilot through an Emerging Technology program
- Inquire through Custom Commercial/Industrial Rebate pathway
- Utilities: evaluate measures for costeffectiveness even w/o GHG

### **At the Retailer Level**

- Create value prop from list of benefits – what language do decision makers speak?
- Prioritize action by leak rates, system age, GWP, etc.
- Quantify annual material refrigerant costs to demonstrate ROI

# **Parallel Efforts in HVAC**

**Refrigerant Management Efforts Based on C&I Trends:** 

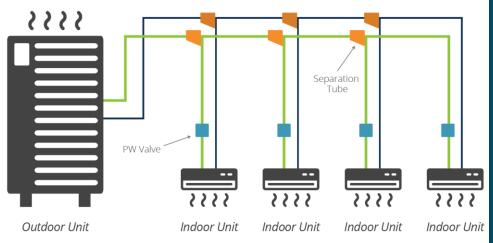
NYSERDA NextGEN HVAC Innovation

Reducing leaks in heat pump systems through leak-tight installations and predictive monitoring of large commercial


Efficiency Vermont

Equipping HVAC contractors with leak-tight toolkits and piloting value proposition/market incentives

### **Refrigerant Piping in VRF System**



#### veic



802-540-7678





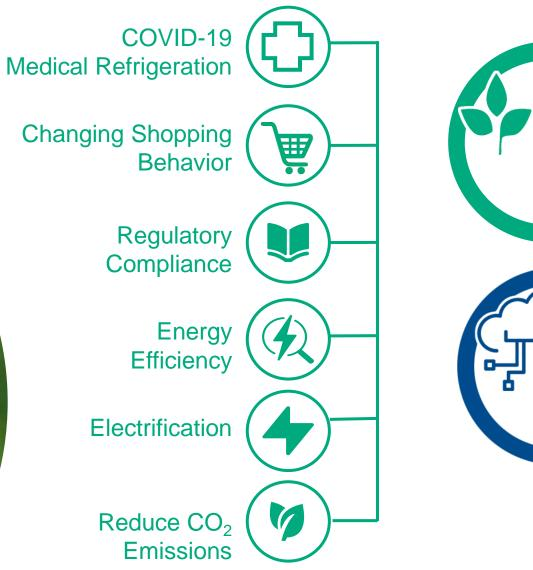
# Panel: Technologies Available Today

Reducing leak rates in existing equipment

# Leak detection

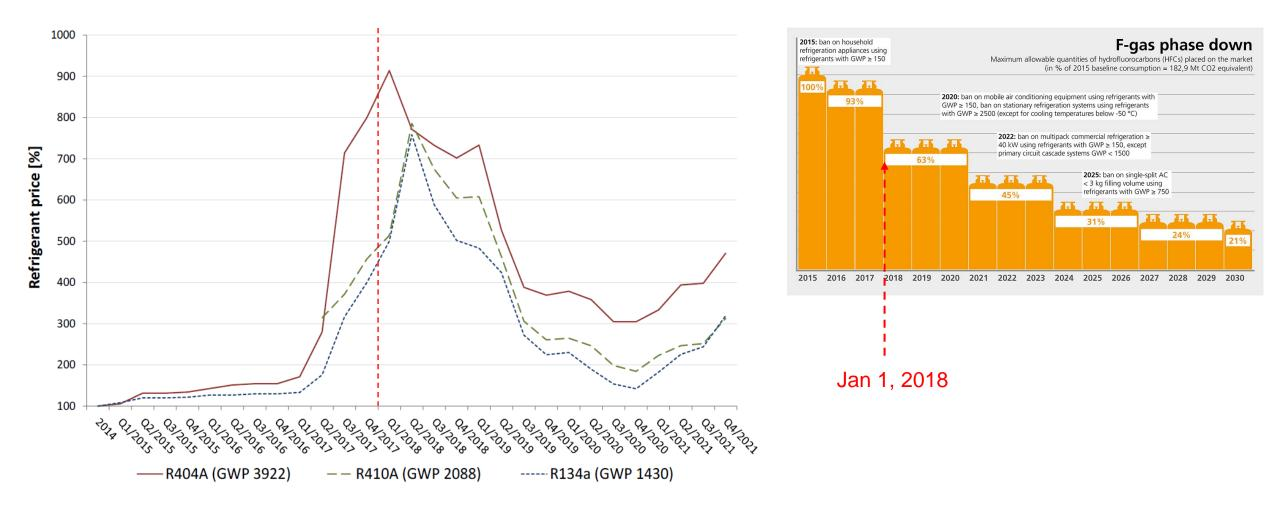
### Cold Chain Dynamics Challenges and Opportunities

## **End User Needs / Trends**





### **European Refrigerant Pricing as a Result of F-Gas Regulation**



### **Zone leak detection**

#### **RLDS Multi-Zone "Active"**

Aspirated systems are designed to catch leaks early and minimize refrigerant loss.



Infrared Aspirated Multi-Zone

#### **Features / Benefits**

- 0-10,000 PPM detection range
- Continuously monitors up to 16 separate zones
- Audible alarm and front panel indicators can trigger external alarm devices in case of fault for *quick response*

#### **MRLDS Point Sensors "Passive"**

Infrared or semiconductor-based instruments,24/7 monitoring for safety compliance purposes



MRLDS-450

Semiconductor



MRLDS-250 Infrared

#### **Features / Benefits**


- 0–1,000 PPM detection range
- Fully integrated to BMS
- Mobile app interface for quick/easy troubleshooting and calibration
- Pre-calibrated sensors for faster installation
- Low-temperature performance

#### **Features / Benefits**

- 0-3,500 PPM detection range
- Remote sensor capabilities for flexible placement
- Analog, digital and Modbus interface for ease of integration with control devices
- Onboard relays

#### "Indirect"





- Generally uses existing sensors and HW
- Fully integrated to BMS
- Site or "cloud based
- Analyzes data (i.e., temperatures, pressures, etc.) to detect leaks

### **Best practices on leak detection**

- Conduct a refrigerant inventory
  - Know what you have, where, and how much
  - Keep track of refrigerant usage
    - Good record keeping
    - Continuously update information
- Create a refrigerant management plan
  - Leak detection policy
  - Procedures in place to meet regulatory requirements
- Work toward lowering the refrigerant leak rate
  - Repair leaks
    - Quickly do not "live with it"
    - Have a zero tolerance policy
  - Detect leaks
    - Use the available technology, fixed and hand-held leak detector
    - Conduct walk-throughs
  - Prevent leaks
    - Updated equipment
  - Track performance
  - Set company wide goals







# Wayne George

## (800) 736-4666 | wayne.george@MSAsafety.com



# **Industry Opportunities for Improvement**



## SAFEGUARDING **PEOPLE, PLACES, & ≝PLANET** → **REDUCED EMISSIONS**

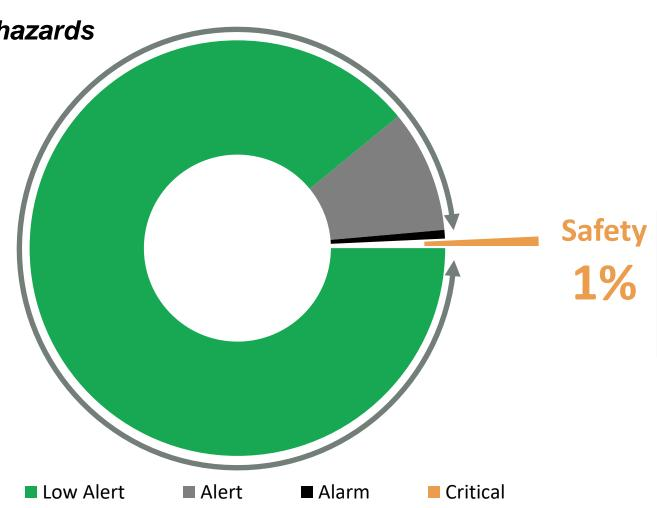
# Safety Compliance *≠* Leak Detection

Leaks will not be found when looking for hazards

# **Over 99%**

of recorded PPM readings are below the safety alarm level

> This is <u>not</u> effective leak detection



# **Emission Reduction Solutions**

### **FIXED GAS DETECTION**



### **CONNECTED MONITORING**



### **PORTABLE GAS DETECTION**

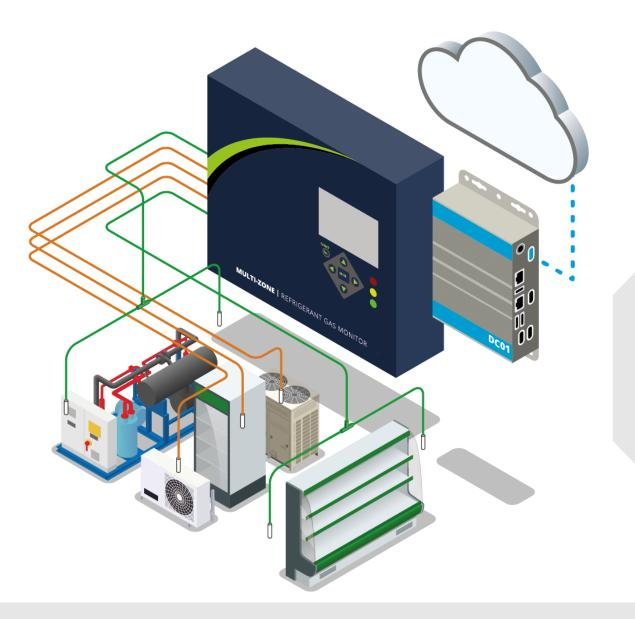


### **Complete System enabling fast repairs > emissions reduction > cost savings**

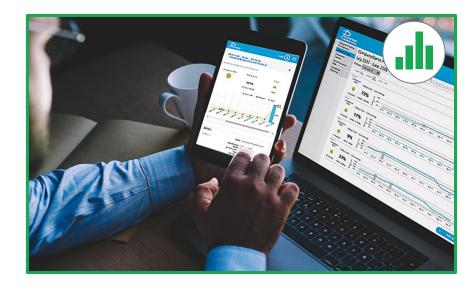
# **Fixed Gas Detection**



- Early low-level leak detection
- 16 zones (up to 48 sample points)
- Gas library of 60+ refrigerants



# **Connected Solutions**




- Real-time 24/7 visibility
- Remote enterprise monitoring
- Auto alarming & notification



# **Portable Gas Detection**



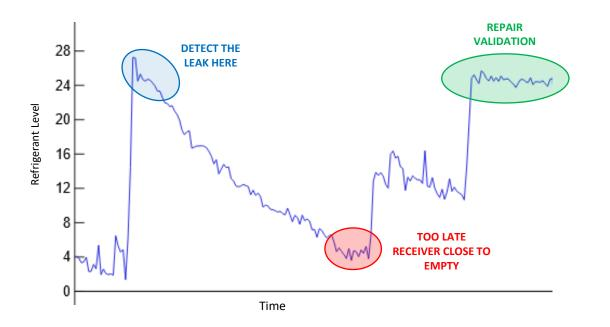
- Pinpoint hard-to-find leaks
- Detect at a true 1 ppm
- Fast and simple





### **The Opportunity**

Identify the presence of refrigerant leaks days, weeks, even months in advance of existing market solutions through the use of realtime performance data



#### How does the solution work?

- 1. We collect & consume asset performance data
- 2. Apply data science to identify leak events
- 3. Generate actionable events, with a business case, in a technician friendly format

Solution works 24/7, behind-the-scenes, identifying leak events in real-time concretely based on data, with no human intervention

## Advanced Refrigerant Leak Detection

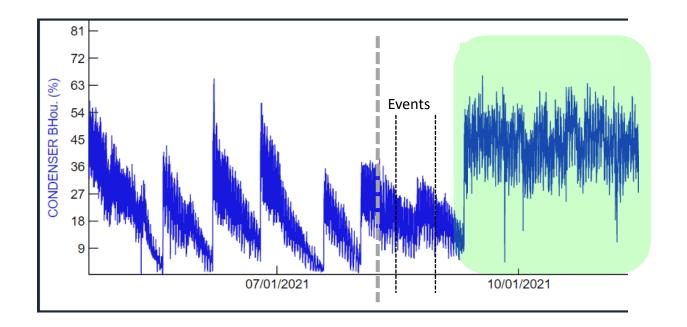
### The Theory Tested

### Results

Retailers using this system reduced overall leak rates on average by 30%, all without the addition of labor.

### Example

"...the service company was dispatched and concluded that there was a cracked weld, resulting in a 60 lbs recharge... If this leak had not been discovered, it would have easily been a 300 lbs leak event... at another location, the store lost 300 lbs."



#### Case Study

Plagued by leaks, this rack had a 600% annual leak rate costing in excess of \$25,000 in refrigerant alone.

>30%

Avg. Leak Rate Reduction

#### Impact:

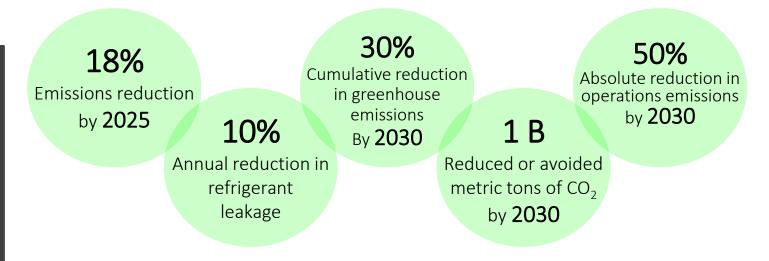
Advanced refrigerant leak detection directly led to issue identification and repair verification.

## Advanced Refrigerant Leak Detection

### The Path & Plan

Shared Promises. Shared Plans. Shared Execution. Shared Results.





#### **Steps to Success in Advanced Leak Detection**

- 1. Assess store fleet ESG strategy and ability to achieve those shared promises
- 2. Create a low labor emission reduction strategy that accelerates toward goals

# Questions?



we make life better\*

Please contact us with any questions!

# **Helen Walter-Terrinoni**

VP Regulatory Affairs <u>Hwalter-terrinoni@ahrinet.org</u> 302-598-4608

Lauren MacGowens

Regulatory Lead – Refrigeration <u>Lmacgowens@ahrinet.org</u> 920-285-0685

